



Riding on the stunning success of

New!

Waves & Waves Grande


the finale is here



PRESENTING



Part of the Waves Trilogy





Waves Opulence is the last waterfront project in our flagship community, Sobha Hartland. Located right in the heart of our 8 Mn sqft Sobha Hartland, it's all you need on the water's edge. Keep calm and enjoy the tranquility of luxury waterfront living away from the hustle and bustle of everyday life.



More than one great reason

Waves Opulence is the last chapter of the Waves Trilogy. It's an opportunity of a lifetime. Located in the coveted waterfront district, Opulence offers 360° uninterrupted views to match the time and your mood.



Live the View

See what you imagine.



Bask in uninterrupted views of the water. Soak in calming waves of the waterfront. View landscaped greens all around. Recharge with the pulsating views of Downtown.







Where luxuries become amenities

Waves Opulence has it all. The amenities are spread out over separate decks. With leisure, relaxation, entertainment, and play based on your mood, with your family or friends at any time of the day.

Soak & Splash

It's a personal oasis where you can entertain and enjoy in the company of family and friends. Whether swimming laps, floating around, or lounging under the sun, the luxury pool is the perfect place to relax and unwind.









Work it Out

With a fully equipped indoor & outdoor gym, you get to be in perfect shape. Destress with state-of-the-art fitness gear and have an unparalleled workout experience.

Waves Opulence believes in a healthy mind and body.

Hide, Seek, Bounce & Jump

The dedicated play area lets the little ones burn off their mischievous energy. Designed with fun and safety in mind, it has all the features to appeal to parents and children.





Park in your home

The courtyard garden is a place to enjoy the fresh air with the gentle breeze from the waters. It provides a stunning focal point for your home to create a serene oasis.

Surrounded by lush foliage and outdoor green area in Sobha Hartland, it's an urban jungle of a different kind.





Hop to Shop

Fancy a quick bite? Choose from a range of fine restaurants and cafés, order-in, or catch up at lunch near your home.If you are in the mood for intensive retail therapy, then some of the world's best malls are a quick ride away.





Pool vibes and tan lines




Beat the sun as you take a dip in the state-of-the art infinite swimming pool or work on those tan lines by the poolside, the choice is yours.


Hangout with your soul



Soothe your senses and relax with meditative yoga sessions while taking in the calm waterside views.



It's now or never





1-4 Bedroom luxury waterfront apartments Limited units are available on the last waterfront property in Sobha Hartland.

Starting at AED 1.22 million

FLEXIBLE PAYMENT OPTIONS

 $\underset{\text{during the build}}{60\%}$

40% on completion

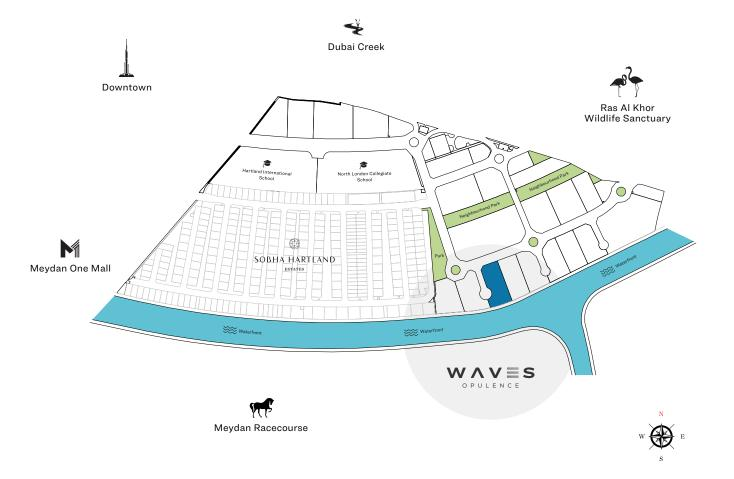








LOCATION IN THE MASTER PLAN



APARTMENT FEATURES



Landmark views



Covered





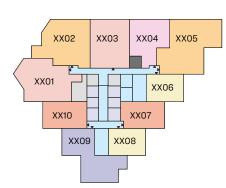
Fully fitted kitchens



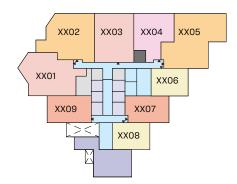
Bedroom wardrobe in all units

FLOOR PLAN LAYOUT





TYPICAL FLOOR PLAN (10,12,14,16,18,22,24,26,28,30,32)_LOWER LEVEL

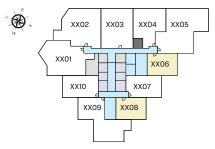


TYPICAL FLOOR PLAN (11,13,15,17,19,23,25,27,29,31,33)_UPPER LEVEL

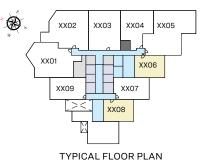


1 BEDROOM APARTMENT TYPE A (with powder room + balcony)

TOTAL SALEABLE AREA SUITE = 728.39 SQ.FT. BALCONY = 70.18 SQ.FT. TOTAL = 798.57 SQ.FT.



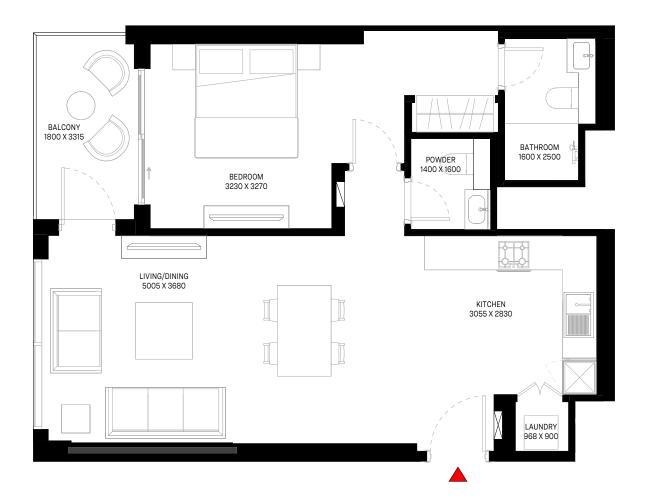
TYPICAL FLOOR PLAN (10,12,14,16,18,22,24,26,28,30,32)_LOWER LEVEL



(11,13,15,17,19,23,25,27,29,31,33)_UPPER LEVEL



UNIT



List of unit numbers with this unit plan:

VIEWS

Hartland, Waterfront, Amenities

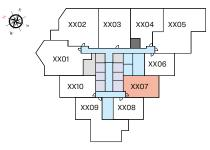
1006, 1008, 1106, 1108, 1206, 1208, 1306, 1308, 1406, 1408, 1506, 1508

Hartland, Waterfront

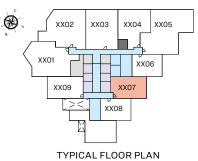
1606, 1608, 1706, 1708, 1806, 1808, 1906, 1908, 2206, 2208, 2306, 2308, 2406, 2408, 2506, 2508, 2606, 2608, 2706, 2708, 2806, 2808, 2906, 2908, 3006, 3008, 3106, 3108, 3206, 3208, 3306, 3308

1.5 BEDROOM APARTMENT TYPE D (with study room + balcony)

TOTAL SALEABLE AREA SUITE = 807.08 SQ.FT. BALCONY = 87.83 SQ.FT. TOTAL = 894.91 SQ.FT.

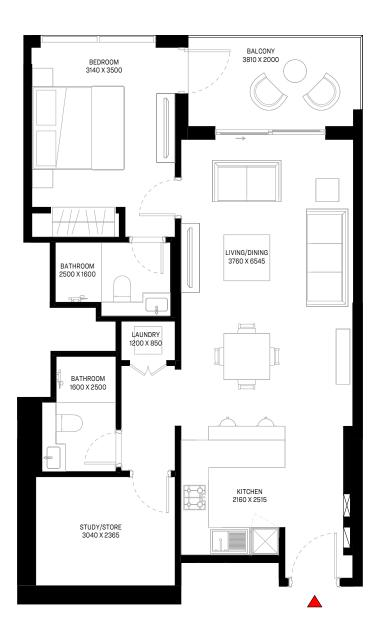


TYPICAL FLOOR PLAN (10,12,14,16,18,22,24,26,28,30,32)_LOWER LEVEL



(11,13,15,17,19,23,25,27,29,31,33)_UPPER LEVEL





List of unit numbers with this unit plan:

VIEWS

Hartland, Waterfront, Amenities 1007, 1107, 1207, 1307, 1407, 1507

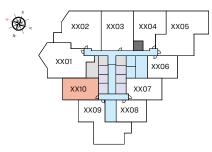
Hartland, Waterfront

1607, 1707, 1807, 1907, 2207, 2307, 2407, 2507, 2607, 2707, 2807, 2907, 3007, 3107, 3207, 3307

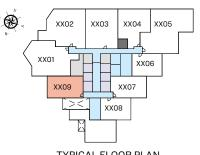
1.5 BEDROOM APARTMENT TYPE D1 (with study room + balcony)

TOTAL SALEABLE AREA SUITE = 804.60 SQ.FT.

BALCONY = 88.37 SQ.FT. TOTAL = 892.97 SQ.FT.

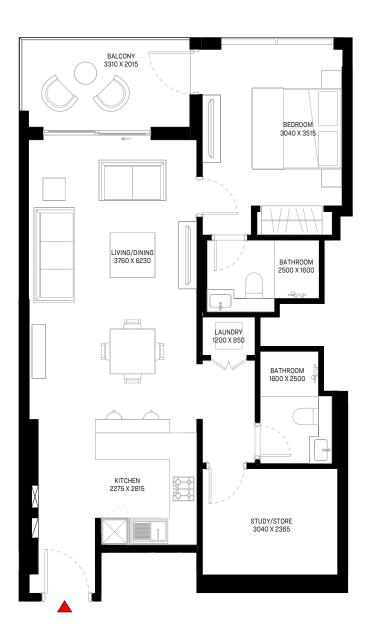


TYPICAL FLOOR PLAN (10,12,14,16,18,22,24,26,28,30,32)_LOWER LEVEL



TYPICAL FLOOR PLAN (11,13,15,17,19,23,25,27,29,31,33)_UPPER LEVEL





VIEWS

List of unit numbers with this unit plan:

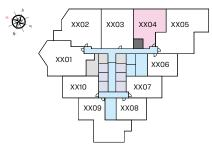
1010, 1109, 1210, 1309, 1410, 1509, 1610, 1709, 1810, 1909, 2210, 2309, 2410, 2509, 2610, 2709, 2810, 2909, 3010, 3109, 3210, 3309

Hartland, Downtown

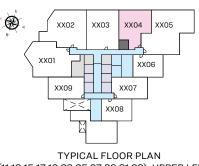
2 BEDROOM APARTMENT TYPE A (with powder room + balcony)

TOTAL SALEABLE AREA

SUITE = 1124.83 SQ.FT. BALCONY = 65.98 SQ.FT. TOTAL = 1190.81 SQ.FT.



TYPICAL FLOOR PLAN (10,12,14,16,18,22,24,26,28,30,32)_LOWER LEVEL



(11,13,15,17,19,23,25,27,29,31,33)_UPPER LEVEL









Hartland, Waterfront 1004,1104,1204,1304,1404,1504

Hartland, Waterfront, Ras Al Khor Sanctuary 1604, 1704, 1804, 1904, 2204, 2304, 2404, 2504, 2604, 2704, 2804, 2904, 3004, 3104, 3204, 3304

2.5 BEDROOM APARTMENT

TYPE D (with study room, maid room and powder room + balcony)

TOTAL SALEABLE AREA SUITE = 1455.39 SQ.FT. BALCONY = 154.79 SQ.FT. TOTAL = 1610.18 SQ.FT.



VIEWS

Hartland, Downtown 1001, 1101, 1201, 1301, 1401, 1501

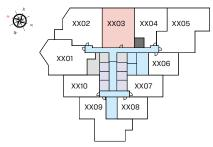
Hartland, Downtown, Ras Al Khor Sanctuary 1601, 1701, 1801, 2201, 2301, 2401, 2501, 2601, 2701, 2801, 3001, 3101, 3201, 3301

2.5 BEDROOM APARTMENT

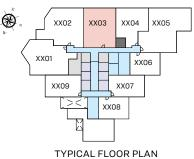
TYPE E (with study room, maid room and powder room + balcony)

TOTAL SALEABLE AREA SUITE = 1437.95 SQ.FT. BALCONY = 63.83 SQ.FT.

TOTAL = 1501.78 SQ.FT.



TYPICAL FLOOR PLAN (10,12,14,16,18,22,24,26,28,30,32)_LOWER LEVEL



(11,13,15,17,19,23,25,27,29,31,33)_UPPER LEVEL







List of unit numbers with this unit plan:

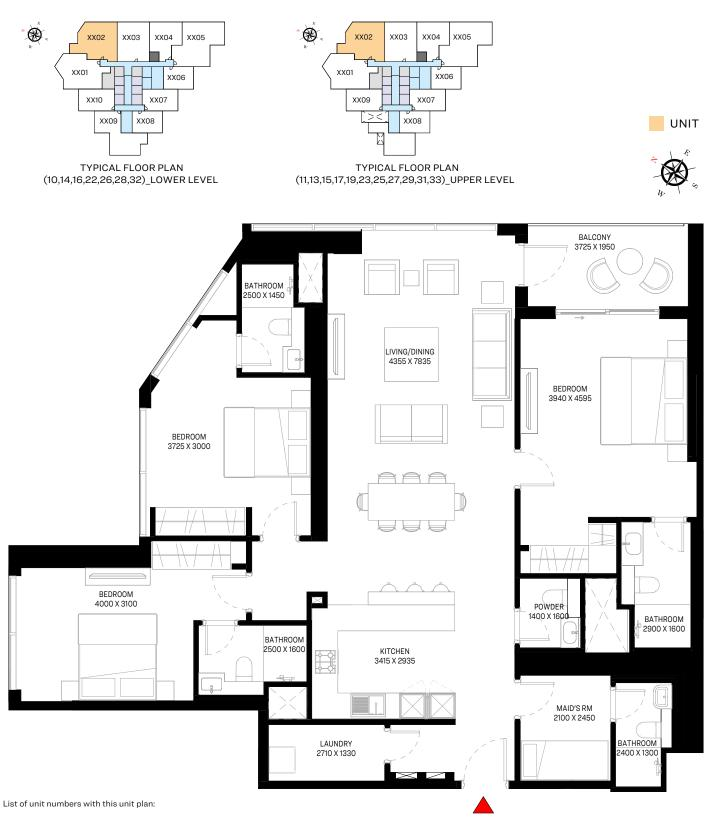
VIEWS

Hartland, Waterfront 1003, 1103, 1203, 1303, 1403, 1503

Hartland, Waterfront, Ras Al Khor Sanctuary 1603, 1703, 1803, 1903, 2203, 2303, 2403, 2503, 2603, 2703, 2803, 2903, 3003, 3103, 3203, 3303

3 BEDROOM APARTMENT TYPE A (with maid room and powder room + balcony)

TOTAL SALEABLE AREA SUITE = 1659.47 SQ.FT. BALCONY = 87.62 SQ.FT. TOTAL = 1747.09 SQ.FT.



VIEWS

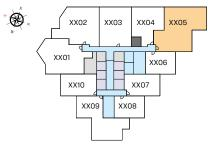
Hartland, Waterfront 1002, 1102, 1302, 1402, 1502

Hartland, Waterfront, Ras Al Khor Sanctuary 1602, 1702, 1902, 2202, 2302, 2502, 2602, 2702, 2802, 2902, 3102, 3202, 3302

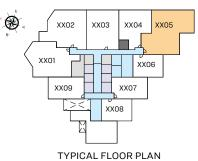
3 BEDROOM APARTMENT TYPE C (with maid room and powder room + balcony)

TOTAL SALEABLE AREA

SUITE = 1914.68 SQ.FT. BALCONY = 155.43 SQ.FT. TOTAL = 2070.11 SQ.FT.



TYPICAL FLOOR PLAN (10,12,14,16,18,22,24,26,28,30,32)_LOWER LEVEL



(11,13,15,17,19,23,25,27,29,31,33)_UPPER LEVEL





Hartland, Waterfront, Amenities 1005, 1105, 1205, 1305, 1405, 1505

VIEWS

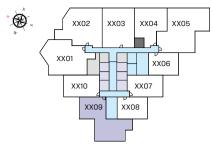
Hartland, Waterfront, Ras Al Khor Sanctuary

1605, 1705, 1805, 1905, 2205, 2305, 2405, 2505, 2605, 2705, 2805, 2905, 3005, 3105, 3205, 3305

4 BEDROOM DUPLEX APARTMENT

TYPE A (with maid room and powder room + balcony)

TOTAL SALEABLE AREA SUITE = 2473.65 SQ.FT. BALCONY = 251.01 SQ.FT. TOTAL = 2724.66 SQ.FT.



TYPICAL FLOOR PLAN (10,12,14,16,18,22,24,26,28,30,32)_LOWER LEVEL



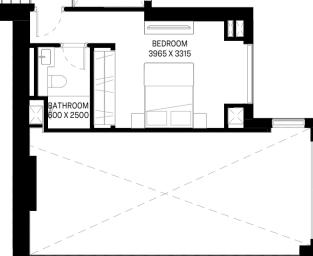
(L11,13,15,17,19,23,25,27,29,31,33)_UPPER LEVEL





LOWER LEVEL





List of unit numbers with this unit plan:

VIEWS

Hartland, Downtown, Waterfront, Amenities 1009, 1209, 1409

UPPER LEVEL

Hartland, Downtown, Waterfront 1609, 1809, 2209, 2409, 2609, 2809, 3009, 3209

